REVIEW ARTICLE

Statement for gastroesophageal reflux disease after peroral endoscopic myotomy from an international multicenter experience

$$\label{eq:hardinary} \begin{split} & \text{Haruhiro Inoue}^1 \cdot \text{Hironari Shiwaku}^2 @ \cdot \text{Yasutoshi Kobayashi}^3 \cdot \text{Philip W. Y. Chiu}^4 \cdot \text{Robert H. Hawes}^5 \cdot \\ & \text{Horst Neuhaus}^6 \cdot \text{Guido Costamagna}^7 \cdot \text{Stavros N. Stavropoulos}^8 \cdot \text{Norio Fukami}^9 \cdot \text{Stefan Seewald}^{10} \cdot \\ & \text{Manabu Onimaru}^1 \cdot \text{Hitomi Minami}^{11} \cdot \text{Shinwa Tanaka}^{12} \cdot \text{Yuto Shimamura}^1 \cdot \text{Esperanza Grace Santi}^{13} \cdot \\ & \text{Kevin Grimes}^{14} \cdot \text{Hisao Tajiri}^{15} \end{split}$$

Esophagus 2020;17:3-10.



Consensus meeting in Tokyo live 2018 (2018.4.27)





































REVIEW ARTICLE



Statement for gastroesophageal reflux disease after peroral endoscopic myotomy from an international multicenter experience

$$\label{eq:harding} \begin{split} & \text{Haruhiro Inoue}^1 \cdot \text{Hironari Shiwaku}^2 \underline{\circ} \cdot \text{Yasutoshi Kobayashi}^3 \cdot \text{Philip W. Y. Chiu}^4 \cdot \text{Robert H. Hawes}^5 \cdot \\ & \text{Horst Neuhaus}^6 \cdot \text{Guido Costamagna}^7 \cdot \text{Stavros N. Stavropoulos}^8 \cdot \text{Norio Fukami}^9 \cdot \text{Stefan Seewald}^{10} \cdot \\ & \text{Manabu Onimaru}^1 \cdot \text{Hitomi Minami}^{11} \cdot \text{Shinwa Tanaka}^{12} \cdot \text{Yuto Shimamura}^1 \cdot \text{Esperanza Grace Santi}^{13} \cdot \\ & \text{Kevin Grimes}^{14} \cdot \text{Hisao Tajiri}^{15} \end{split}$$

Esophagus 2020;17:3-10.



Consensus meeting in Tokyo live 2018 (2018.4.27)






































Total 8 Clinical question (CQ) and future research questions (FRQs) about GERD after POEM

	CQ and FRQ	Statement	Strength of recommendation	Evi- dence Level
CQ1	What is the incidence of GERD after POEM?	POEM may induce GERD, but incidence depends on measurement	N/A	В
CQ2	Are there any reports of stenosis, bleeding, or Barrett's esophageal cancer due to GERD after POEM?	The incidence of late complications of GERD after POEM seems to be low; however, further long-term investigation is needed	N/A	С
CQ3	Is post-POEM GERD higher than GERD after laparoscopic Heller-Dor?	Based on current data, GERD after POEM occurs more frequently than after Heller plus partial fun- doplication	N/A	С
FRQ 4	What is the role of proton pump inhibitor (PPI) after POEM?	Most patients with post-POEM GERD respond to PPI therapy; however, the indications for PPI are not well defined	N/A	D
FRQ 5	What is the rate of cases where additional fundopli- cation was performed for refractory GERD after POEM?	The need for fundoplication to treat GERD after POEM is extremely low	N/A	D
FRQ 6	Why is the rate of GERD high in POEM which preserves the periesophageal suspensory ligaments involved in natural antireflux mechanisms?	Excessive gastric myotomy and incision of the collar sling fibers may increase the frequency of GERD after POEM	N/A	D
FRQ 7	Is the double-scope transillumination method helpful for controlling the length of myotomy?	Currently, the double-scope method is the most reliable way to confirm the length and direction of myotomy on the gastric side	1	D
FRQ 8	How should the patient with medication refractory GERD after POEM be managed?	For refractory severe post-POEM GERD, some antire- flux procedure may be considered	2	D

FRQ 7: is the double-scope transillumination method helpful for controlling the length of myotomy? Statement: currently, the double-scope method is the most reliable way to confirm the length and direction of myotomy on the gastric side.

Strength of recommendation: 1, Evidence level: D Delphi scores: Median = 8, Lowest = 6, Highest = 9

